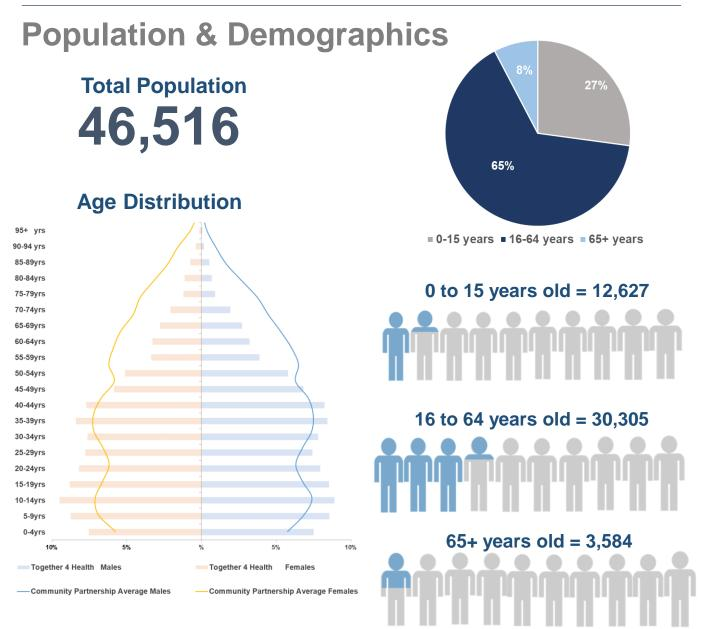
## **Public Health Profile**





Date Produced: June 2022

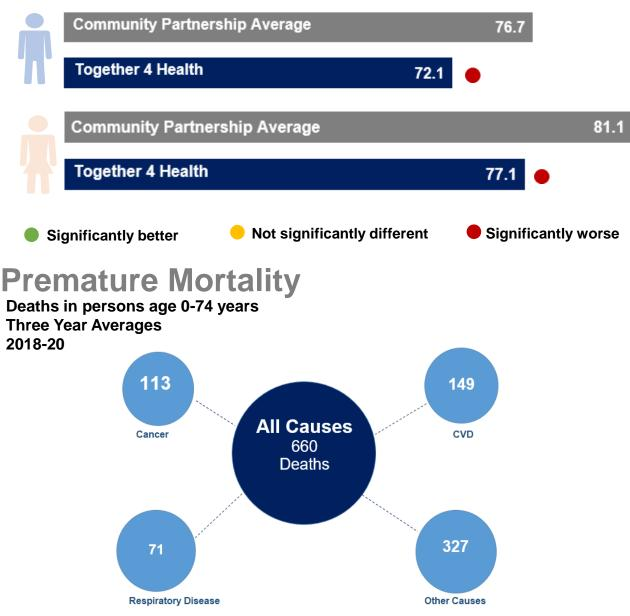


#### Summary

46,516 people are registered with GP practices in GP practices in Together 4 Health Community Partnership which forms part of the Central Locality. 67% of the population reside in Manningham, Toller, Little Horton and City wards which form part of the Bradford West and Bradford East area committees. The population of this Community Partnership is generally younger than the Bradford District and Craven CCG average. Life expectancy for both males and females is worse than the CCG average. Child excess weight (reception) is similar to the district's average but worse for those in Year 6. There is a high rate of infant mortality and premature mortality from all causes, CVD and respiratory diseases compared to other areas of Bradford District. Overall, the health and wellbeing of Bradford City & Horton Collaborative is better than some areas of Bradford District and Craven but worse than others.

# Life Expectancy

## Three Year Averages 2018-20



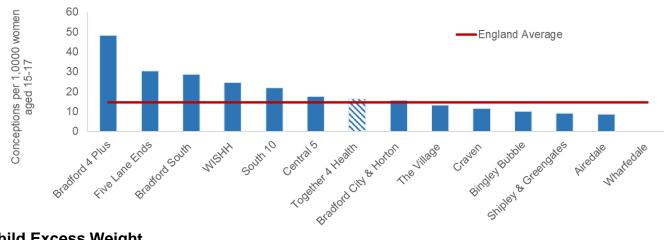
Death Rate: per 100,000 population

ا ع		<u>Community</u> Partnership Average	<u>Together 4 Community</u> <u>Partnership</u>
Cause of Death	Cancer	136.6	113.2 🔴
	Cardiovascular Disease	113.5	149.2 🔴
	Respiratory Disease	46.8	71.0 🔴
	All Causes	453.0	660.4 🔴
	Significantly better	Not significantly different	Significantly worse 2

# **Child Health**

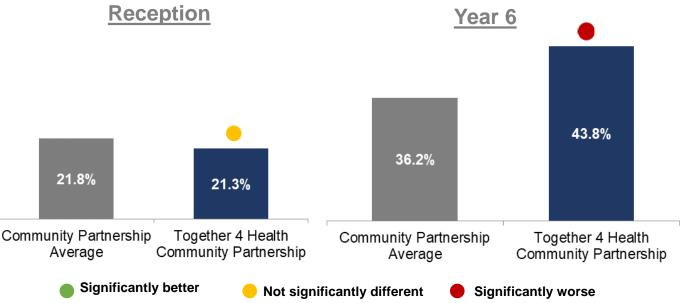
### **Teenage Pregnancy**

Number of conceptions per 1,000 females aged 15-17 2017-19



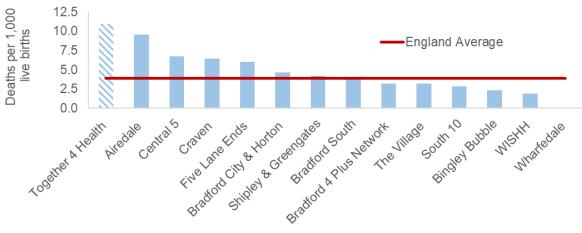
### **Child Excess Weight**





### Infant Mortality

Number of infant deaths under 1 year of age per 1,000 live births 2018-20



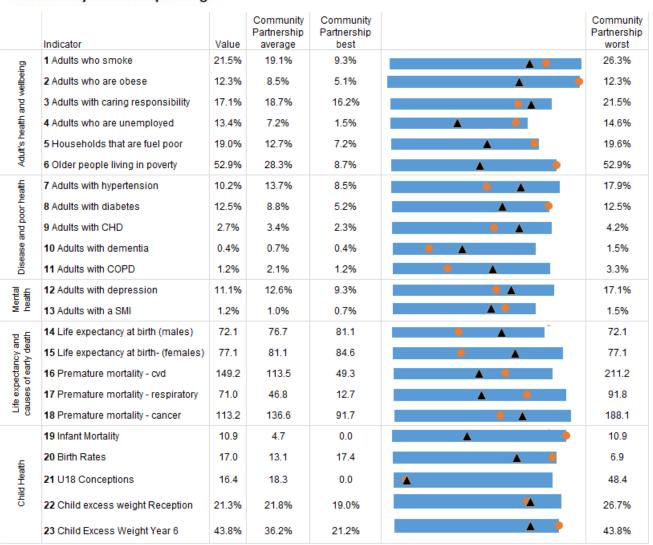
## Summary

The chart below shows how people's health and wellbeing within this area compares with the other Bradford District and Craven Community Partnerships. The local value is shown as a circle against the range of results for each Community Partnership shown as a blue bar. The black triangle shows the average for all the Bradford District and Craven Community Partnerships.

**Range of values** 



#### Community Partnership Value Community Partnership average



#### Indicator definitions

1 Estimated % of adults (aged 15+) who smoke, 19/20 2 % of adults (aged 18+) who are recorded as obese.20/21

**3**% of adults with caring responsibility, 2020

- **4**% of adults with a working status of unemployed,2020
- **5**% of households that are classified as fuel poor, 2018
- **6** % of older people over 60 experiencing poverty, 2019
- **7** % of adults with hypertension, 20/21
- 8 % of adults with diabetes, 20/21
- 9 % of adults with coronary heart disease, 19/20
- 10 % of adults with dementia, 20/21
- 11 % of adults with COPD, 20/21
- **12** % of adults with depression, 20/21
- ${\bf 13}~\%$  of adults with a severe mental illness, 20/21
- 14 Life expectancy at birth in years (males), 2018-20

**15** Life expectancy at birth in years (females), 2018-20 **16** Under 75 mortality rate (dsr) per 100,000 population due to cardiovascular disease, 2018-20

**17** Under 75 mortality rate (dsr) per 100,000 population due to respiratory disease, 2018-20

**18** Under 75 mortality rate (dsr) per 100,000 population due to cancer, 2018-20

**19** Infant mortality deaths per 1,000 live births, 2018-20

20 Birth rates – births per 1,000 population, 2019

**21** U18 conceptions – conceptions per 1,000 women aged 15-17, 2017-19

- **22** % children classed as overweight or obese in reception, 2017/18 to 2019/20
- **23** % children classed as overweight or obese in year 6, 2017/18 to 2019/20 4